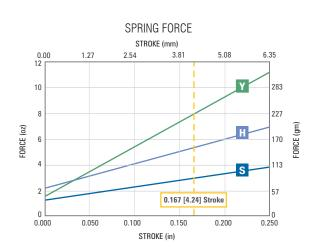


# PROBE P/N 039-PRP25 example: 039-PRP2543H-S

Tube	Letter	Material/Finish	1		Average Resistance	Current Rating AMPS <sup>1</sup> 120°C (204°C) <sup>3</sup>				
-	Р	Nickel silver/I	) precious metal cla	ıd	< 65 m0hms	3.1 (4.3)3				
Tip Style	Digits	Material/Finish								
	See Tips	Standard material is heat treated BeCu/plated gold over nickel. (see S option for steel plungers)								
Springs	Letter	Spring Force	Preload	@ 0.167 [4.24] Stroke	Material	Cycle Life @ 0.167 [4.24]Stroke				
	S	Standard	1.5 [43g/0.42N]	3.6 [102g/1.00N]	MW	1,000,000				
	Н	High	2.2 [62g/0.62N]	5.4 [153g/1.50N]	SS	50,000				
	Υ	Elevated	1.5 [43g/0.42N]	8.0 [227g/2.22N]	SS	25,000				
	Letter	Description								
Option	L	Long plunger. Must select from 039-40 tip styles								
	N	No probe lubrication. Removing lubrication greatly reduces cycle life and should only be used in applications outside of the working temperature range, see Testing in Extreme Working Temperatures application note for more details. <sup>3</sup>								
	S	Heat treated steel/plated gold over nickel (see tip style for availability)								
	(Blank)	No option required								

<sup>&</sup>lt;sup>1</sup> Current rating is affected by spring material and lubrication choice. Please refer to Current Carrying Capacity and Testing in Extreme Working Temperature applications notes for more details.

 $<sup>^3</sup>$  Working Temperature Range: -45°C to 120°C with lubrication. SS springs can be used up to 204°C without lubrication.



#### **TOOLS & ACCESSORIES**

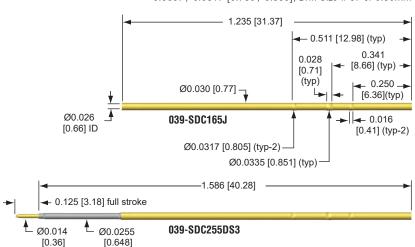
See pages 75-79 for order information.

<sup>&</sup>lt;sup>2</sup> Maximum plunger OD should be used to calculate minimum guide plate clearance holes.


#### **CHISEL** 45°(3) 25°(3) Ø0.016 Ø0.016 [0.41] [0.41] 43 🏶 Chisel 63 🏶 Chisel

### **SOCKETS**

Suggested mounting holes and drill sizes in AT7000, G10/FR4 or similar materials should be gauged at: 0.0307 / 0.0317 [0.780 / 0.805]; Drill Size #67 or 0.80mm



### **WIRE JACK** For use with J termination pins.



## P/N: WJ example: WJ28C8230

Size	Digit	Description									
	2830	Wire Jack only (customer to crimp wire) brass/gold plated with nylon insulator.									
	28C8	28 AWG Kynar insulated solid wire, pre-attached, specify color and length.									
	30C3	30 AWG Kynar insulated solid wire, pre-attached, specify color and length.									
	Colors Available for 28C & 30C Termination										
	0	Black	2	Red	4	Yellow	6	Blue	8	Gray	
Wire	1	Brown	3	Orange	5	Green	7	Violet	9	White	
_	Wire Length Available for 28C & 30C Termination										
	Specify Length in inches: 03 – 72 [76-1829]										
E Letter Description											
Option	S	Stripped Length 0.000/0.669 [0.00/16.99]; Customer to specify in inches									

### **SOCKET P/N**

**039-SDC165** example: 039-SDC165J

be	Letter	Material/Finish
2	С	Heat treated BeCu/gold plated over nickel
Term.		
	DS3	Double-ended for wireless testing. See page 42 for ordering details.
	J	Wire Jack termination. Accepts wire jacks