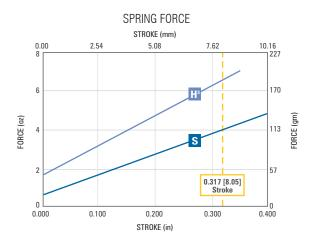




PROBE P/N 039-PRP40 example: 039-PRP406RS-S

Tube	Letter	Material/Finisl	1		Average Resistance	Current Rating AMPS ¹ 120°C (204°C) ⁴				
Н	Р	Nickel silver/II) precious metal cl	ad	< 75 m0hms	2.6 (3.6)4				
Tip Style	Digits	Material/Finish								
	See Tips	Heat treated steel/plated gold over nickel								
Springs		Spring Force		@ 0.317 [8.05] Stroke		Cycle Life @ 0.317 [8.05]Stroke				
	S	Standard	0.7 [20g/0.19N]	4.0 [113g/1.11N]	SS	50,000				
	H ³	High	1.8 [51g/0.50N]	6.0 [170g/1.67N]	SS	50,000				
Option		Description								
	N	No probe lubrication. Removing lubrication greatly reduces cycle life and should only be used in applications outside of the working temperature range, range, see Testing in Extreme Working Temperatures application note for more details. ⁴								
	S	Heat treated steel/plated gold over nickel (see tip style for availability)								
	(Blank)	No option required								

¹ Current rating is affected by spring material and lubrication choice. Please refer to Current Carrying Capacity and Testing in Extreme Working Temperature applications notes for more details.



TOOLS & ACCESSORIES

See pages 75-79 for order information.

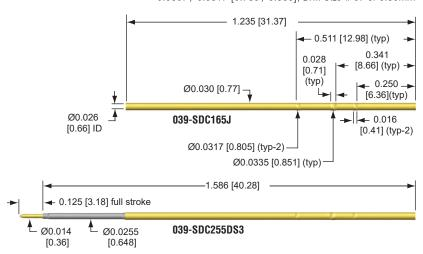
² Maximum plunger OD should be used to calculate minimum guide plate clearance holes.

^{3 0.350 [8.89]} max stroke for H spring.

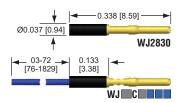
⁴ Working Temperature Range: -45°C to 120°C with lubrication. SS springs can be used up to 204°C without lubrication.

SOCKETS

Suggested mounting holes and drill sizes in AT7000, G10/FR4 or similar materials should be gauged at: 0.0307 / 0.0317 [0.780 / 0.805]; Drill Size #67 or 0.80mm



WIRE JACK For use with J termination pins.



P/N: WJ example: WJ28C8230

Size	Digit	Description								
	2830	Wire Jack only (customer to crimp wire) brass/gold plated with nylon insulator.								
	28C8	28 AWG Kynar insulated solid wire, pre-attached, specify color and length.								
	30C3	30 AWG Kynar insulated solid wire, pre-attached, specify color and length.								
	Colors Available for 28C & 30C Termination									
	0	Black	2	Red		Yellow	6	Blue	8	Gray
Wire	1	Brown	3	Orange	5	Green	7	Violet	9	White
_	Wire Length Available for 28C & 30C Termination									
	9	Specify Length in inches: 03 – 72 [76-1829]								
lon	Letter	Description								
Option	S	Stripped Length 0.000/0.669 [0.00/16.99]; Customer to specify in inches								

SOCKET P/N

US Patent No. 4,885,533

039-SDC165 example: 039-SDC165J

Tube	Letter	Material/Finish
	С	Heat treated BeCu/gold plated over nickel
erm.	DS3	Double-ended for wireless testing. See page 42 for ordering details.
	J	Wire Jack termination. Accepts wire jacks